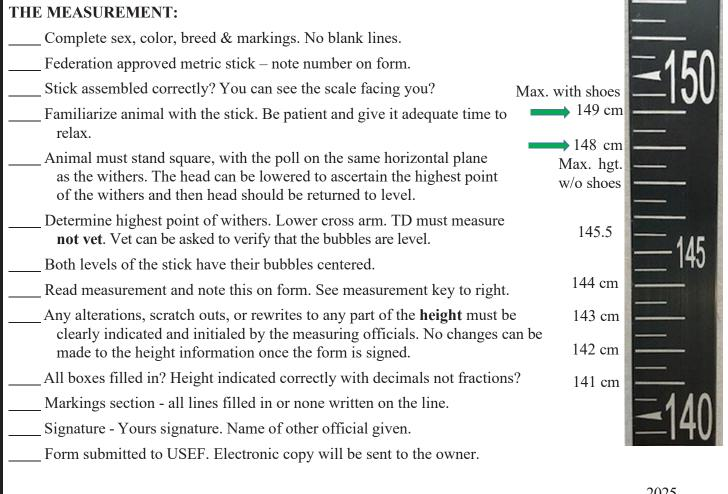
# DRESSAGE MEASUREMENT CHECK LIST

Written reports of every measurement/attempt to measure must be sent to USEF together with the TD Report. **PRIOR TO MEASUREMENT:** 

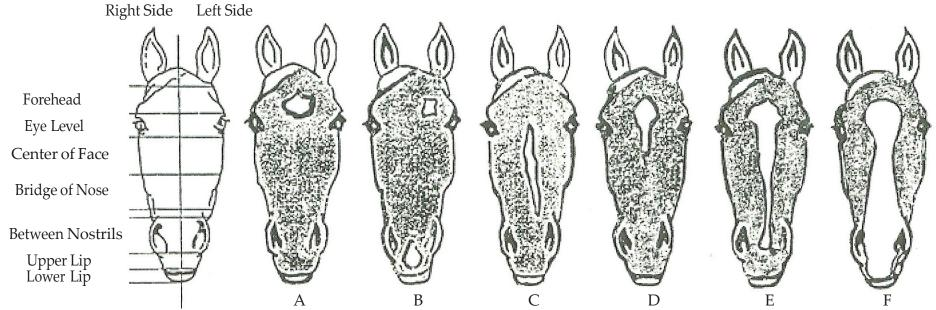
It is often better to schedule a specific time for the ponies to be measured as well as stagger them by 10 minute increments or more if you have a large number to measure.

Eligible Officials – Yourself Veterinarian

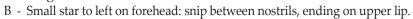
- If the vet is not available, you and a judge or another TD could do the measurement. It would be considered a 'Competition purposes only'. Form is sent to USEF and not given to the owner.
- Form is completely filled out and signed on the top by someone 18 yrs. of age or older.
- Check in the show office for the pony's competition number. Pony must be entered to compete.
- Does owner of pony have a USEF membership?
- Introduce yourself and ascertain if they understand the process and are ready to be measured.
- Purpose of measurement? First time or measured for this competition only(did not have card with them)
- The pony must be jogged for soundness prior to utilizing the measurement stick Not lame go forward. Lame stop measurement and send form to USEF. The pony may be presented shod or unshod.
- Veterinarian should ascertain if the age of the animal is same as indicated 7 & under or 8 and over.
- If animal 7 & under Temporary measurement card and 8 & over Standard measurement card.
- Concrete or paved surface ascertain if measurement area is level utilizing the top of the measurement stick. If no suitable surface is available, the measurement can be done on a piece of plywood and the measurement is for competition purposes only.



# MARKINGS DIAGRAM



### A - Irregular Star.



C - Narrow stripe beginning between eyes and ending to left on bridge of nose.

D - Star and connected narrow stripe, ending in center of face.

E - Star and connected stripe, narrowing on bridge of nose, ending in a snip between nostrils.

F - Large star and connected stripe, widening on bridge of nose, entering both nostrils, ending on upper lip.

## TYPICAL LEG MARKINGS WITH TERMS USED TO DESCRIBE THEM

